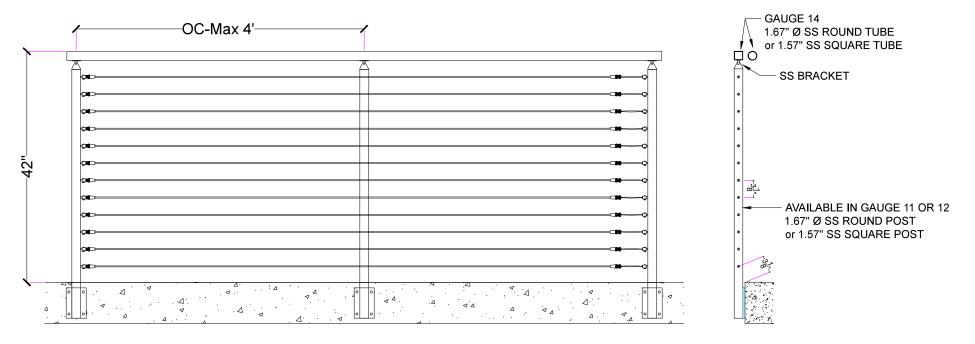
1420 Terry Ave Unit 1601 Seattle, WA 98101 425 405 5505 inlinedesign.us

FASCIA MOUNT STRAIGHT RUN

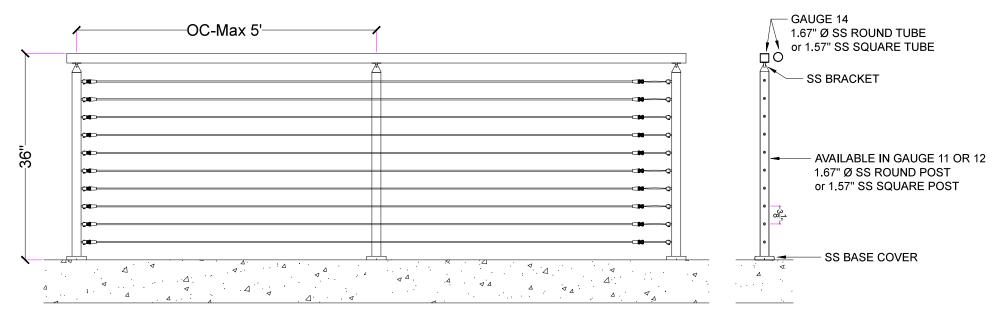
AVAILABLE IN 36" (OC-Max 5') AND 42" HEIGHT (OC-Max 4')



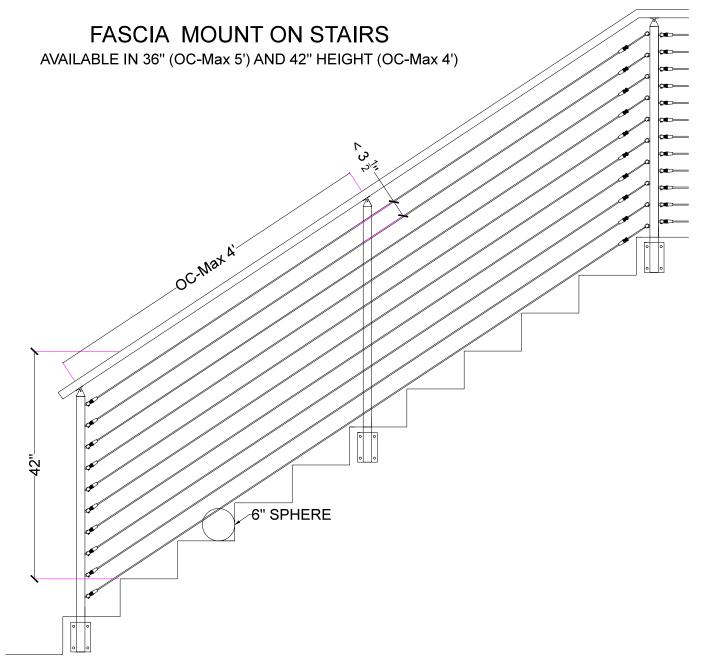
1420 Terry Ave Unit 1601 Seattle, WA 98101 425 405 5505 inlinedesign.us

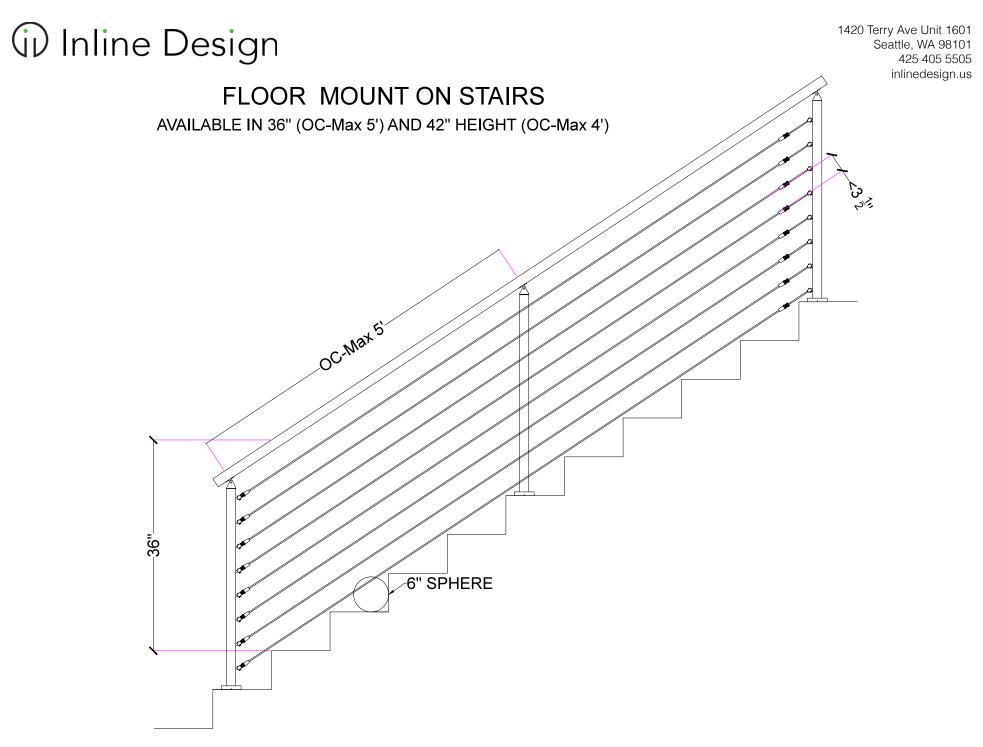
FLOOR MOUNT STRAIGHT RUN

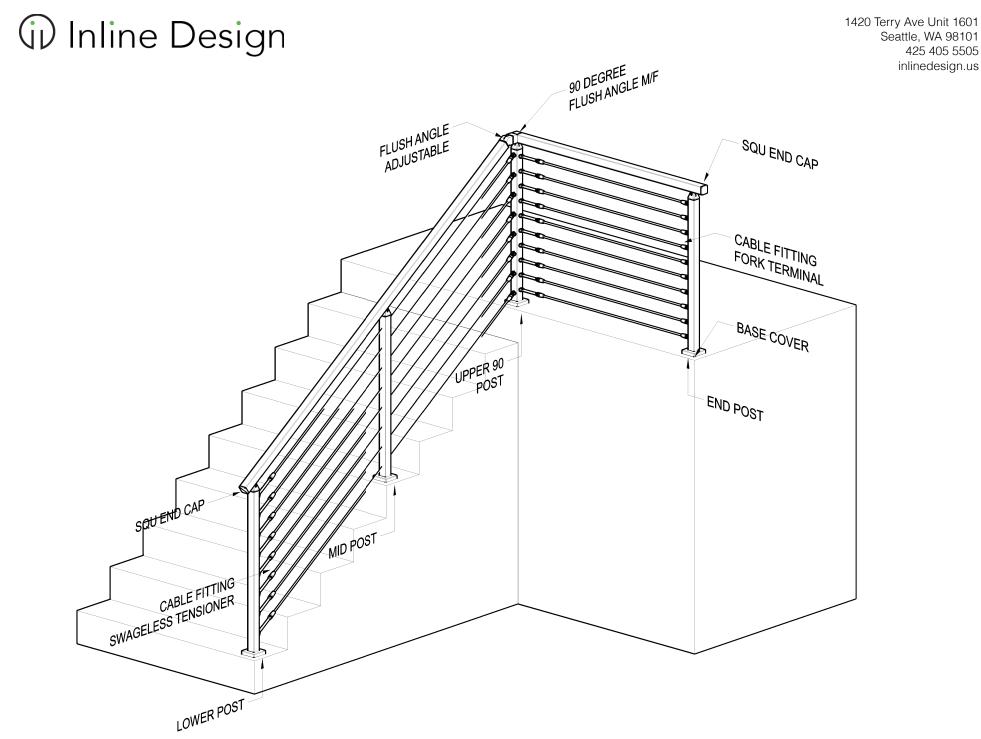
AVAILABLE IN 36" (OC-Max 5') AND 42" HEIGHT (OC-Max 4')



1420 Terry Ave Unit 1601 Seattle, WA 98101 425 405 5505 inlinedesign.us



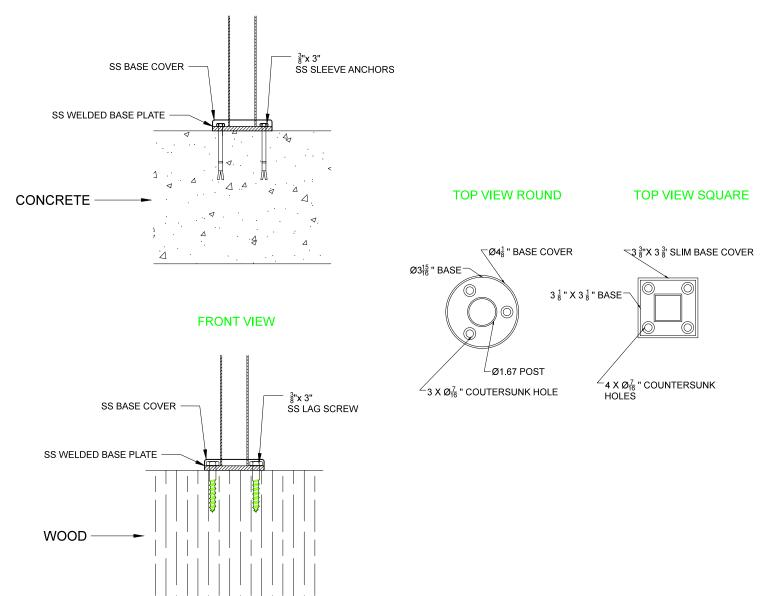




1420 Terry Ave Unit 1601 Seattle, WA 98101 425 405 5505 inlinedesign.us

FLOOR MOUNT ANCHORING INTO CONCRETE AND WOOD





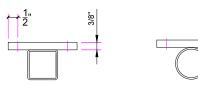


1420 Terry Ave Unit 1601 Seattle, WA 98101 425 405 5505 inlinedesign.us

END & MIDDLE FASCIA BRACKET ANCHORING INTO CONCRETE AND WOOD

TOP VIEW ROUND

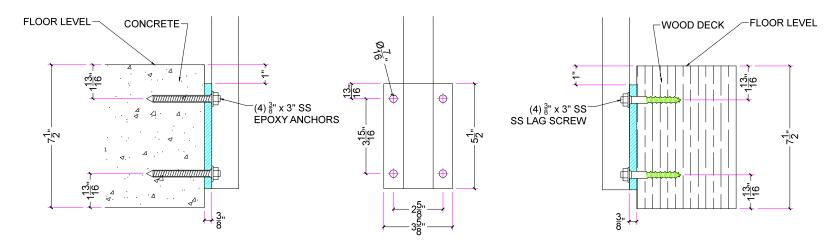






FRONT VIEW

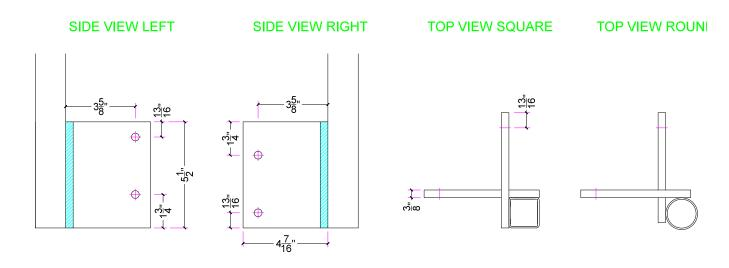
SIDE VIEW



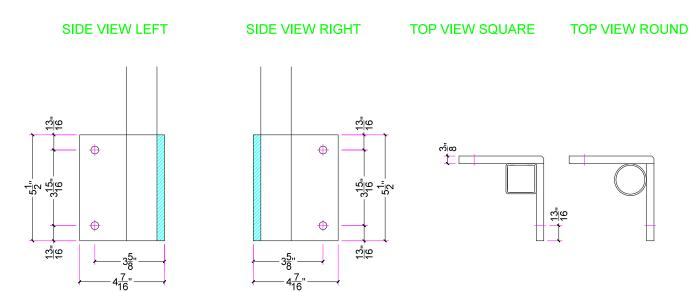
© CableRailing.com

OUTSIDE CORNER FASCIA BRACKET

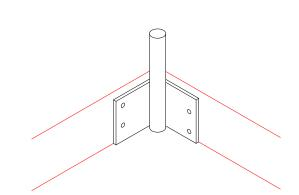
1420 Terry Ave Unit 1601 Seattle, WA 98101 425 405 5505 inlinedesign.us



INSIDE CORNER FASCIA BRACKET



1420 Terry Ave Unit 1601 Seattle, WA 98101 425 405 5505 inlinedesign.us



OUTSIDE CORNER

0

INSIDE CORNER

© CableRailing.com

WELDED STAIR MOUNTING (CHANNEL STRINGER)

1420 Terry Ave Unit 1601 Seattle, WA 98101 425 405 5505 inlinedesign.us

FRONT VIEW **TOP VIEW SQUARE** FRONT VIEW SS SLIM BASE COVER -SS SLIM BASE COVER -SS WELDED BASE SS WELDED BASE -3 ³/₈"X 3 ³/₈ SLIM BASE COVER POST WELDED POST WELDED STAIR TREAD TO STRINGER TO STRINGER STAIR TREAD \bigcirc 3¹/₈" X 3¹/₈" BASE ¬ $\frac{1}{16}$ + X Ø⁷₁₆ " COUNTERSUNK HOLES

WELDED STAIR MOUNTING (4" STRINGER)

FASCIA WALL MOUNT SPECS INTO TUBE STRINGER

